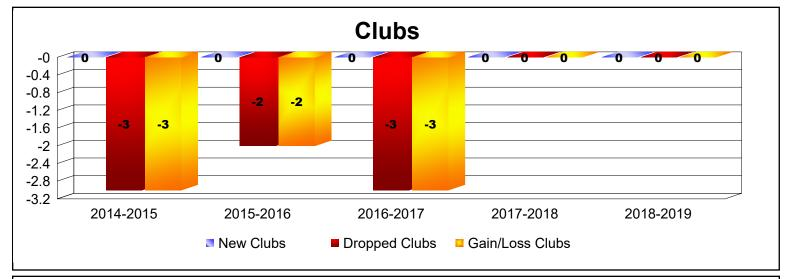
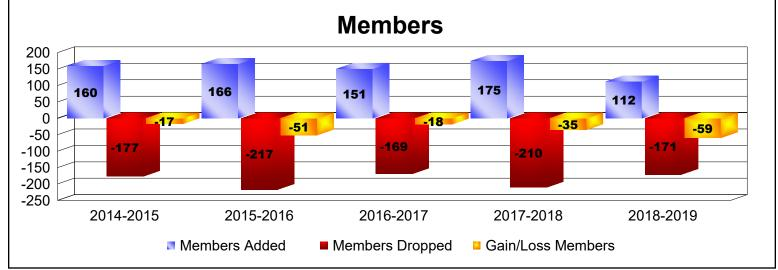
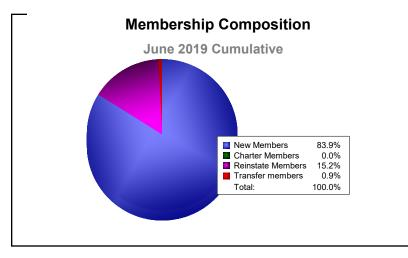
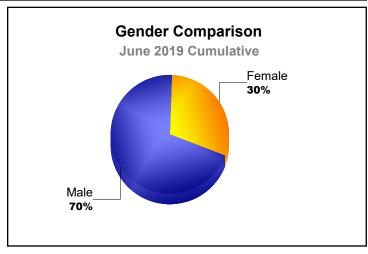
District 26 M2 As of June 2019 Cumulative

Year	New Clubs	Dropped Clubs	Gain/ Loss Clubs	New Members	Charter Members	Reinstate Members	Transfer Members	Total Member Added	Total Members Dropped	Gain/ Loss Members
2014-2015	0	-3	-3	121	2	8	29	160	-177	-17
2015-2016	0	-2	-2	152	0	3	11	166	-217	-51
2016-2017	0	-3	-3	135	0	6	10	151	-169	-18
2017-2018	0	0	0	163	0	5	7	175	-210	-35
2018-2019	0	0	0	94	0	17	1	112	-171	-59
Average	0	-2	-2	133	0	8	12	153	-189	-36









MBR0065 Page 1 of 1 10/23/2019 1:29:20PM